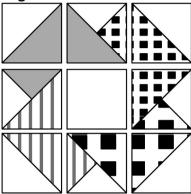


## **GYPSY WIFE ERRATA 2019**

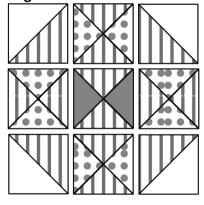
## The correct edition states Second Edition (Intro Page)

"Finished block measures" refers to the block size in the completed quilt. This means a 4" finished measurement will be  $4 \frac{1}{2}$ " including seam allowance.

Page 5 Colour Wheel Block: Corrected diagram



Page 11 Star Block: Corrected diagram



Page 21 Hour Glass Block: Bottom right hand column

Finished block size 2". Make 1.

Assembly: Take this 2" hourglass block and add a border as follows.

Cut 2 strips at 1 ¼" x 2 ½" and stitch to top and bottom of block.

Cut 2 strips at 1 1/2" x 4" and stitch to sides of block.

Cut 2 squares of fabric 3 1/2" to give 4 triangles.

Stitch these onto corners of block remembering to add opposite corners, press then add remaining corners. This becomes a 5" finished block.

## Page 24 Square in a Square block: THIS BLOCK WAS OMITTED

Finished block size 4". Make 1

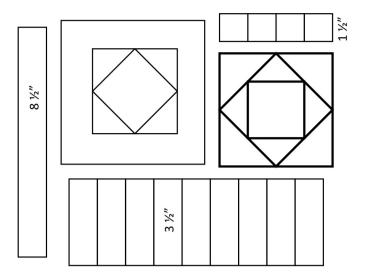
Assembly: Take an already finished 3" Square in a Square block.

Cut 2 squares at 2 %"

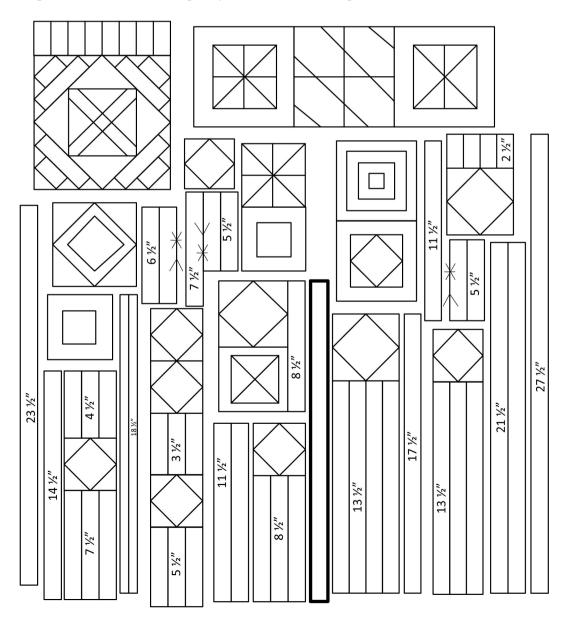
Stitch these onto corners of previously made Square in a Square block, remembering to add opposite corners, press then add remaining corners.



Page 27 Top of Section 3 Diagram: Updated block in BOLD.



Page 28 Section 6: Missing strip in BOLD measuring 19 ½".





Page 29 Section 7: Strip in BOLD measures 4 %"

